LED 3rd Brake Light Ring with Y Adapter

For 2018 - Current JL Wrangler Vehicles: #12052.0907





PARTS LIST: LED 3rd Brake Light Ring - QTY 1 "Y" Adapter Wiring Harness - QTY 1



REQUIRED TOOLS: Safety Glasses Lug Wrench & Socket T25 Torx Driver or Bit

ACAUTION A

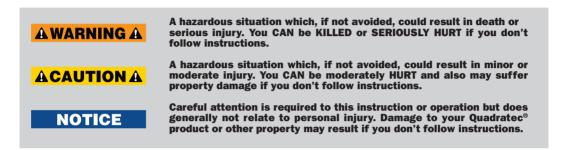
READ ALL SAFETY MESSAGES AND UNDERSTAND ALL INSTRUCTIONS BEFORE ATTEMPTING TO INSTALL THIS PRODUCT. ALWAYS WEAR SAFETY GLASSES DURING INSTALL.



The Trusted Source

A Few Words About Product Safety:

Your LED 3rd Brake Light is designed to enhance the utility and enjoyment of your off road capable vehicle. Before installation, please take a moment to review the following safety information and installation instructions. Important safety information is generally preceded by one of three signal words indicating the relative risk of injury. The signal words mean:



Before You Begin Installation:

Congratulations on your purchase of the Quadratec LED 3rd Brake Light Ring for your Jeep® Wrangler.


When unpacking, check to make sure all parts are included and not damaged due

to shipping. If any part is missing or broken, please call Customer Service at 800-745-6037 as soon as possible.

Thank you again for your purchase and let's start the installation process.

ACAUTION A

THIS PRODUCT IS INTENDED TO BE USE IN CONJUNCTION WITH YOUR VEHICLE'S FACTORY CENTER HIGH MOUNTED 3RD BRAKE LIGHT. NOT TO BE USED BY ITSELF OR AS A REPLACEMENT.





The Trusted Source

Installation Instructions:



Remove the spare tire per your vehicle's owners manual. (FIG 1)



Remove the 7 screws holding the 3rd brake light bracket together using a T-25 Torx driver. (FIG 2)



Separate the housing to expose the wiring harness and unplug the factory connector from the back of the brake light. (FIG 3) Set the 3rd brake light aside.



Route and secure the "Y" harness into the channel on the backside of the brake light just as the original harness was. (FIG 4) Connect to the original 3rd brake light.



WHEN ROUTING ELECTRICAL WIRES, ALWAYS AVOID PINCHING WIRES. ALWAYS AVOID HOT OR MOVING COMPONENTS. ALWAYS SECURE WIRES WITH CABLE TIES.



The Trusted Source

Installation Instructions:



Reinstall the brake light & "Y" harness to bracket using the original hardware removed in figure 2. Be careful not to pinch any wires. (FIG 5)



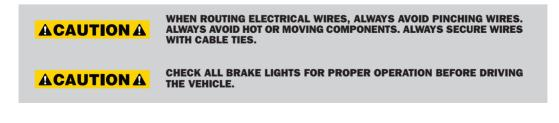
Connect original factory harness to the "Y" harness. (FIG 6)



Place the third brake light ring over the studs as shown and plug into the "Y" harness. (FIG 7)

Reinstall the spare tire and secure it per vehicles owners manual.

Check brake lights for proper operation before driving the vehicle.





The Trusted Source

Installation Instructions:







The Trusted Source

Quadratec® Exclusive Three Year Limited Warranty

Your Quadratec[®] branded accessories are covered by the following **Limited Warranty** provided exclusively by Quadratec, Inc., 1028 Saunders Lane, West Chester PA 19380.

This Limited Warranty is the only warranty made in connection with your purchase. Quadratec neither assumes nor authorizes any vendor, retailer or other person or entity to assume for it any other obligation or liability in connection with this product or Limited Warranty. This Limited Warranty does not apply and is not cumulative to any accessory or part distributed by Quadratec for which the Manufacturer provides a separate written warranty.

What is Covered: Subject to the terms, exclusions and limitations herein and with respect only to Quadratec branded accessories first sold in the United States, Quadratec warrants to the initial retail purchaser only that your Quadratec accessory shall be free of defects in material and workmanship: for a period of three (3) years from date of retail purchase.

This **Limited Warranty** is not assignable and shall terminate upon sale of the vehicle upon which the Quadratec accessory is installed or other transfer third persons.

All other warranties are hereby disclaimed, except to the extent prohibited by applicable law in which case any implied warranty of merchantability or fitness for a particular purpose on this product is limited to 3 year from date of initial retail sale. Quadratec reserves the rights to: (a.) require invoice or other proof your accessory is within the terms of this **Limited Warranty** as a condition of warranty service and, (b.) make future revisions to this product and **Limited Warranty** without prior notice or obligation to upgrade your product.

What is Not Covered:

Your Quadratec **Limited Warranty** does not cover products or parts Quadratec determines to have been damaged by or subjected to: (a.) installation damage, alteration, modification, combination with other parts, failure to maintain or improper repair or service, (b.) normal wear & tear, cosmetic damage or damage from moisture or water immersion, (c.) Acts of God, accidents, misuse, negligence, inadequate mounting or impact with vehicle(s), obstacles or other aspects of the environment, (d.) theft, vandalism or other intentional damage.

Remedy Limited to Repair/Replacement: The exclusive remedy provided hereunder shall, upon Quadratec inspection and at Quadratec's option, be either repair or replacement of product or parts (new or refurbished) covered under this Limited Warranty. Customers requesting warranty consideration should first contact Quadratec to obtain a RGA number (610-701-3336). All labor, removal, shipping and installation costs are customer's responsibility.

Other Limitations - Exclusion of Damages -Your Rights Under State Law:

In consideration of the purchase price paid, neither Quadratec nor any independent Quadratec distributor/licensee are responsible for any time loss, rental costs, or for any incidental, consequential, punitive or other damages you may have or incur in connection with any part or product purchased. Your exclusive remedy hereunder for covered parts is repair/replacement as described above.

This **Limited Warranty** gives you specific rights. You may also have other rights that vary from state to state. For example, some states do not allow limitations of how long an implied warranty lasts and /or do not allow the exclusion or limitation of incidental or consequential damages, so the limitations and exclusions herein may not apply to you.

©Quadratec, Inc. 2020. All Rights Reserved. 6.12.20 A4 Version

Part #12999.3121



The Trusted Source